# COSMETIC TRIBUNE

The World's Cosmetic Dentistry Newspaper · U.S. Edition

July 2009

www.dental-tribune.com

Vol. 2, No. 4

# New smile, new life: Innovative technologies and techniques can transform a smile

By Lorin Berland, DDS, FAACD & Sarah Kong, DDS

An actor-turned-director came to our practice from www.denture wearers.com. He was seeking a solution to enhance and reconstruct his smile. Over the past several years, he had noticed his face slowly "sagging," despite an upper denture made by a cosmetic dentist in Las Vegas (Fig. 1a).

Since then, he had seen numerous dentists, including several prominent prosthodontists, to resolve his smile, and more importantly, his facial concerns. However, the patient was not prepared to commit to extensive treatment plans, neither in time nor in finances; not to mention the pain and recovery period associated with the multiple surgeries he would have to undergo for a permanent solution.

Among the numerous treatment options we discussed for his dental requirements were implants, a




Fig. 1a: Pre-op full-face view.

new denture, a precision partial, veneers and crowns. He was then presented with an entirely innovative option he had not heard of before: a new full denture for the upper arch and a Snap-On Smile for the lower arch, to create the



Fig. 1b: Final full-face view.

beautiful smile and natural facial dimensions for which he longed.

#### Case presentation

A full diagnostic workup was performed, which included a thorough examination, a full series of digital radiographs and photographs, and cosmetic imaging with *smilepix*. *com* (Figs. 2, 3). We had transformed another gentleman's smile the previous week by opening his vertical dimension with a set of Snap-On Smiles.

The latest technology from DEXIS Digital Diagnostic Imaging allowed us to access the before-and-after photographs in a matter of seconds, and show an actual case illustration of how opening a person's bite through dentistry can change the appearance of the face to make it look younger and, naturally, better.

We then went through the Smile Style Guide developed with Dr. David Traub (www.digident.com) to select the shape, P-4 (pointed canines with square-round centrals and laterals), and length combination, L-2 (laterals slightly shorter than the centrals and the cuspids), he preferred for the cos-

→ CT page 3D

## 'Aren't you that guy on "Extreme Makeover"?'

An interview with the face of modern cosmetic dentistry, Dr. William M. Dorfman

By Robin Goodman, Group Editor

Dr. Dorfman, you've become the face of modern dentistry for millions of people. What made you choose dentistry as a career?

I don't feel like I chose dentistry, it chose me. When I was 2 1/2 years old, I fell and hit my baby teeth so hard that they were pushed back up into the gums. As a result, I had to have multiple surgeries to prevent damage to the adult teeth. The entire experience intrigued me, and I decided at that age that I wanted to help people the same way.

# Is it true you were a cheerleader in college? What made you do that, and how did it affect the way you practice and started a business like Discus?

When I was in high school, I was on the swim team and started gymnastics. One of the cheerleaders in my math class asked me to be her Yell Leader partner and I had a blast and instantly had a whole new group of friends. When I started at UCLA, I felt lost. So I tried out for Yell Leader and made it. Believe it



 $Dr.\ William\ M.\ Dorfman$ 

or not, I learned more about how to run a business working with all the "Type A" members of the squad than in any other class.

# You were one of the first "top tier dentists" to advertise your services. Was it effective?

I started advertising right when I started my practice. I was hardly a "top tier" dentist. I was passionate about wanting to do cosmetic dentistry, but knew I needed patients. So I started an "educational" advertising campaign to drive patients into the office.

Can you tell us more about your new TV show?

Right now, I feel very fortunate to be a part of the No. 1 new daytime talk show, "The Doctors," on CBS. It is a show with a panel of four doctors and occasionally I am the fifth doctor on the panel. The show is a spinoff of Dr. Phil and deals with medical issues much the same way

→ CT page 2D



←CT page 1D

as Dr. Phil deals with relationships.

How do you manage everything: your busy, multiple doctor practice, your speaking schedule, Discus Dental, your TV show and your personal life?

I don't sleep much, only four to five hours a night. And I have a lot of help: a great office manager, and an awesome nanny, a brilliant publicist, an incredible personal assistant and a competent team at Discus.

You see a lot of celebrities as well as everyday people. Is there a difference between the two?

You kidding? Like night and day when it comes to the patient's

demands. The hard part is trying to treat all the patients like "stars."

#### Do you have any hobbies?

I used to paint, draw, sculpt and write. Then I had three kids, two dogs, 25 employees in my dental office and 500 employees at Discus. Hobbies ... they can wait.

## Any funny anecdotes from your "Extreme Makeover" days you'd like to share?

Once I was flying from New York to Los Angeles and a flight attendant was looking at me and finally came up and asked, "Aren't you that guy on Extreme Makeover?" Just as I was about to say yes, her co-worker looked at me and said, "What did they do to you?"

## Where do you think dentistry will be in five years? How about in 102

Dentistry keeps getting better and better. Today, 90 percent of what I do in my practice I did *not* learn in dental school. As materials and technology continue to evolve, our profession becomes more interesting and fulfilling everyday.

#### **Contact info**

William M. Dorfman, DDS, FAACD 2080 Century Park East, #1601 Los Angeles, Calif. 90067

Tel. (310) 277-5678 Fax (310) 277-3294

### COSMETIC TRIBUNE

The World's Dental Newspaper · US Edition

#### Publisher

Torsten Oemus t.oemus@dtamerica.com

#### President & CEO

Peter Witteczek p.witteczek@dtamerica.com

#### Chief Operating Officer

Eric Seid

e. seid@dtamerica.com

#### Group Editor & Designer Robin Goodman

Robin Goodman r.goodman@dtamerica.com

#### Editor in Chief Cosmetic Tribune Dr. Lorin Berland

d.berland@dtamerica.com

#### Managing Editor/Designer Implant & Endo Tribune

Sierra Rendon s.rendon@dtamerica.com

#### Managing Editor/Designer Ortho Tribune & Show Dailies

Kristine Colker k.colker@dtamerica.com

#### Online Editor

Fred Michmershuizen f.michmershuizen@dtamerica.com

#### **Product & Account Manager** Mark Eisen

m.eisen@dtamerica.com

#### Marketing Manager

Anna Włodarczyk a.włodarczyk@dtamerica.com

#### Sales & Marketing Assistant

Lorrie Young l.young@dtamerica.com

#### C.E. Manager

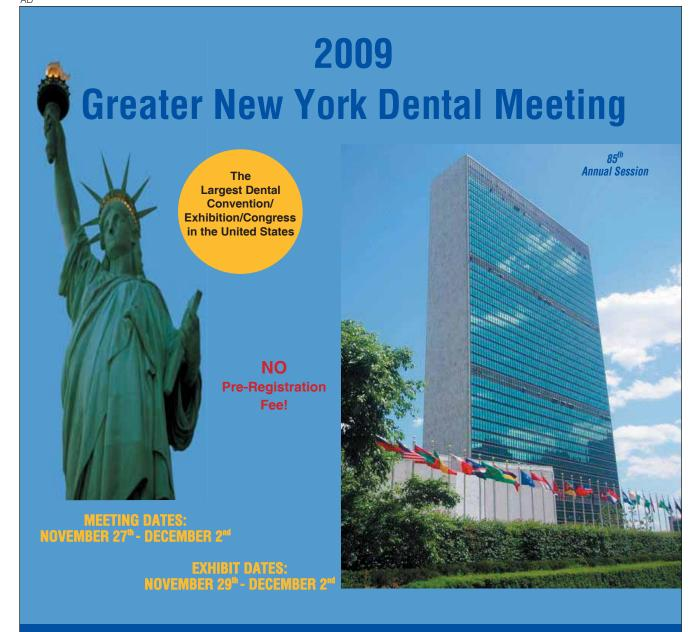
Julia E. Wehkamp

E-mail: j.wehkamp@dtamerica.com

Dental Tribune America, LLC 213 West 35th Street, Suite 801 New York, NY 10001 Tel.: (212) 244-7181 Fax: (212) 244-7185

Published by Dental Tribune America © 2009, Dental Tribune America, LLC. All rights reserved.

Cosmetic Tribune strives to maintain utmost accuracy in its news and clinical reports. If you find a factual error or content that requires clarification, please contact Group Editor Robin Goodman, at r.goodman@ dtamerica.com. Cosmetic Tribune cannot assume responsibility for the validity of product claims or for typographical errors. The publisher also does not assume responsibility for product names or statements made by advertisers. Opinions expressed by authors are their own and may not reflect those of Dental Tribune America.



For More Information:
Greater New York Dental Meeting™
570 Seventh Avenue - Suite 800
New York, NY 10018 USA
Tel: +1 (212) 398-6922
Fax: +1 (212) 398-6934
E-mail: info@gnydm.com
Website: www.gnydm.com





more information about	
g the Greater New York Dental Meeting	
ing as a guest host and receiving free CE	
and am willing to assist international guests	
n/Country Code	
E-mail	
Fax or mail this to: Greater New York Dental Meeting or visit our website: www.gnydm.com for more information.	
	g the Greater New York Dental Meeting ing as a guest host and receiving free CE and am willing to assist international guests enter language  a/Country Code  E-mail  Fax or mail this to:  Greater New York Dental Meeting or

# Tell us what you think!

Do you have general comments or criticism you would like to share? Is there a particular topic you would like to see articles about in Cosmetic Tribune? Let us know by e-mailing feedback@dtamerica.com. We look forward to hearing from you!

Cosmetic Tribune | July 2009 Clinical 3D

←CT page 1D




Fig. 2: Cosmetic image of upper arch.




Fig. 3: Cosmetic image of upper and lower arches.

metic image, and ultimately, for his new smile (Figs. 4–6). The digital photographs stored in the DEXIS hub, in combination with his cosmetic images and the idea of a Snap-On Smile, encouraged the patient to immediately accept the treatment for his smile transformation.

We began by duplicating his existing upper denture for the wax try-in, using a kit made by Altadontics to impress the denture. Then we poured in a bisacryl temporary material, such as Luxatemp Automix Plus (Foremost), Fill-In (Kerr), and Integrity (DENTSPLY Caulk). After about 40 minutes, we had a duplicate of his old denture to use as a custom tray with excellent borders.

Once the duplicate denture had been trimmed, smoothed and tried in, we applied PVS adhesive and took a wash impression with a light body PVS, such as Splash! (Discus Dental) and Virtual (Ivoclar Vivadent).

With this time-saving denture duplication technique, we were able to take a very accurate final impression during the patient's first appointment.

An impression of the lower arch was taken using System 2 Alginate (ACCU-DENT), to create a lower custom tray. To address one of the patient's main concerns, his "sag-



Fig. 4: Smile Style Guide for smile design.



Fig. 5: Smile Design P-4: pointed canines, square-round incisors.



Fig. 6: Length code L-2: laterals slightly shorter than centrals and cuspids.

ging face," we explained that his vertical dimension had decreased over time as he lost posterior teeth and ground down teeth 22 to 27 (Figs. 7, 8). Only teeth 21 and 31 had close to the original occlusal height (Fig. 9).

The patient had no desire to treat tooth 31 as he really wanted a painless solution for the time being, especially with the holiday season approaching. We took a neuromuscular bite registration with a slow-setting material (SuperDent bite registration), after a 45-minute TENS treatment with the Myomonitor, to record his ideal jaw relations.

At the wax try-in appointment, we confirmed the look and feel of the upper teeth. We then took an alginate impression of the wax try-in to oppose the Snap-On Smile. For the wax try-in and eventually the final denture, we selected esthetic denture teeth, such as Portrait IPN (DENTSPLY Caulk), Physiodens (VITA) or BlueLine (Ivoclar Vivadent), to create a more natural appearance.

At this appointment, a PVS impression of the lower arch was also taken in a custom tray with a regular-set material like Splash! (Discus Dental) or Virtual (Ivoclar Vivadent) for the fabrication of his Snap-On Smile.

About three weeks later, the



Fig. 7: Pre-op close-up smile.



Fig. 8: Pre-op retracted view.



Fig. 9: Pre-op occlusal view.



Fig. 10: Final close-up smile.



Fig. 11: Final retracted view.

patient returned for his quick, painless smile transformation (Figs. 1a, 1b, 10–15). The patient was delighted with his new smile, but was even more excited about the way his new smile was created.

He knew that he looked older than he should, and did not wish to go the plastic surgery route. Rather, he needed to restore his face with a smile lift, which was accomplished quickly and painlessly through high-tech dentistry!

By using the Snap-On Smile to restore his lower dentition, the patient now has a beautiful smile and, more importantly, is able to experience the look, feel and func-



Fig. 12: Final right lateral view.



Fig. 13: Final left lateral view.



Fig. 14: Final occlusal view.



Fig. 15: Final close-up smile.

tion of a more permanent solution.

When he came to us, the patient was not willing to undergo total mouth rehabilitation in the near future. Now he is seriously considering a more permanent solution when time and conditions allow. Also, his Snap-On Smile can be used as a surgical guide for implants.

In the meantime, he is reaping the benefits of the smile transformation that modern dental technologies and techniques have helped to create.

#### **About the authors**



Dr. Lorin Berland, a fellow of the AACD, pioneered the Dental Spa concept in his multi-doctor practice in the Dallas Arts District. His unique approach to dentistry has been featured on television (20/20) and in national publications and major dental journals, including Time magazine. In 2008, he was honored by the AACD for his contributions to the art and science of cosmetic dentistry. For more information on The Lorin Library Smile Style Guide, www.denturewearers.com, and Biomimetic Same Day Inlay/Onlay 8 AGD Credits CD/ROM, call (214) 999-0110 or visit www.berlanddentalarts.com.



Dr. Sarah Kong graduated from Baylor College of Dentistry, where she served as a professor in restorative dentistry. She focuses on preventive and restorative dentistry, transitionals, anaesthesia and periodontal care. She is an active member of numerous professional organizations, including the American Dental Association, the Academy of General Dentistry, the American Academy of Cosmetic Dentistry, the Texas Dental Association and the Dallas County Dental Society.



# SPECIAL ECONOMIC PANE

Hear from five of your peers who are not only surviving but thriving in the current economy - some in heavily depressed economic markets.

DIRECT RESIN ARTISTRY | Dr. Ronald Jackson ORTHODONTICS | Dr. Jay Gerber | Dr. Dave Singh ENDODONTICS | Dr. Stephen Cohen PRACTICE MANAGEMENT | Ms. Sally McKenzie

TMJ | Dr. Larry Wolford

EXCELLENCE IN CUSTOMER SERVICE | Garcia Brothers

IMPLANTOLOGY | Dr. Leo Malin

MATERIALS | Dr. Mark Duncan

LEADERSHIP | Ms. Sherry Blair

Plus multiple hands-on workshops included with

\*Partial topic list

Presenting Partners







"The IACA is a unique event, it was not just about Dentistry, it was about life changes. IACA is special, it is unique, and it is an experience that every dentist on this planet should experience!" - Dr. Anil Makkar

"This is the best group of people that I have ever been around. To see and feel all the positive energy was truly inspirational. I met some amazing people this week who share the passion we all share." - Dr. Balaji Srinivasan

"Today the IACA started with four absolute legends of the profession talking about the past and future of dentistry and it was amazing! There is no other group on the planet that could gather this kind of a panel! Such an incredible group of people and experiences!" - Dr. Mark Duncan

"[I] was inspired; was educated; have grown in myself; have realized I have not expressed love and gratitude to as many as I should...IACA was yet again beyond compare!" - Dr. Fred Calavassy

